TOSO

Supertrac

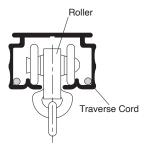


- •Rollers assure smooth operation even with heavy curtains.
- Manual, cord draw and motor operation are possible.
- Can also be used for skylights, curved rails,
 IV bottles and picture rails.

Supertrac

Supertrac's Unique Features and Applications

Smooth opening and closing with grooves for rollers and Traverse Cords.

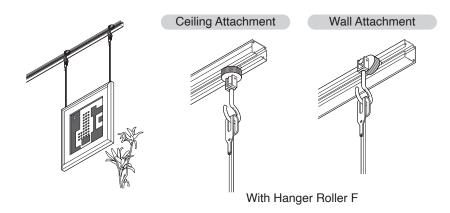


Motor operation using a curtain motor is another choice.

Extremely convenient for use with wide curtains or curtains located in high positions, and for opening and closing heavy curtains.

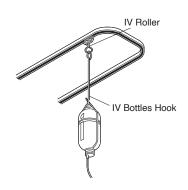


Useful as picture rail.



A wide range of IV rail parts are available.

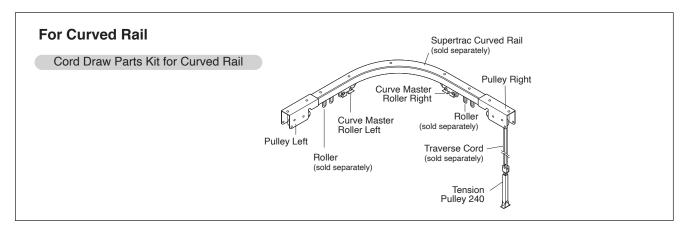
The Roller is designed to automatically lock with the weight of an IV bottle and to effectively reduce noise.

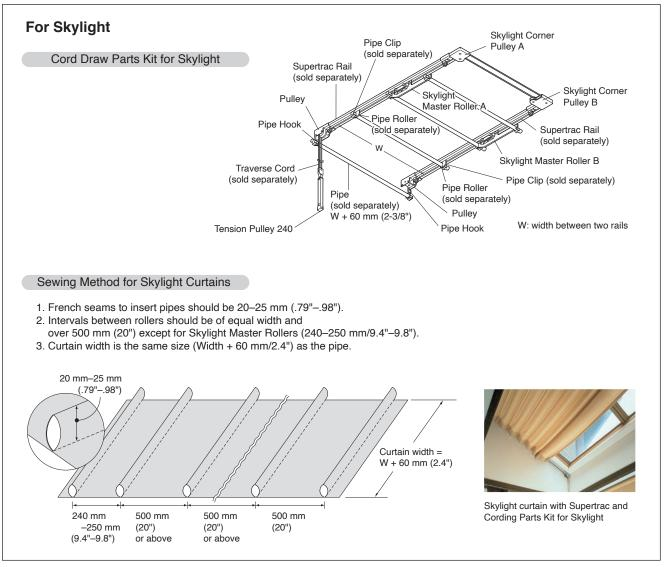


A wide range of cord-draw parts for Curved, Skylight and Overlap Rails are available.

As well as a regular cord draw, cord draws with special specifications can also be installed without any difficulty. Convenient cord-draw parts kits are also available.

- •Cord Draw Parts Kit for Curved Rail
- ·Cord Draw Parts Kit for Skylight
 - *Supertrac Rail, Roller and Traverse Cord (3.5 mm/ 138") are not included.
- Cord Draw Parts Kit for Overlap Rail
 *Supertrac Rail, Roller, Traverse Cord (3.5 mm/ 138"), Tension Pulley and installation screws are not included.



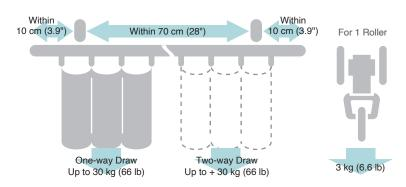


Materials and Finishes

Parts		Material	Finish
Rail	Silver	Aluminum ellev extrusion meterial Alumite	
Hall	White	Aluminum alloy extrusion material	Almite white
	Plate	Polyester	
Roller	Wheel	Polyester elastomer	l ——
	Oval ring	Stainless steel]

Parts		Material	Finish
End Cap	Plate	Steel	Silver alumite
⊏liu Cap	Spring plate	Bainitic steel	
Bracket	Body	Aluminum	Oil l it .
Біаскеі	Snap board	Steel	Silver alumite

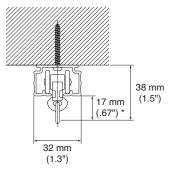
Bracket Installation Interval and Allowable Curtain Load



Installation Dimensions

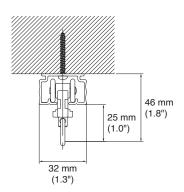
Ceiling Attachment

Direct attachment (Roller used)

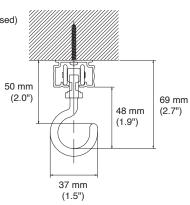


*23 mm (.91") if an OM roller is used.

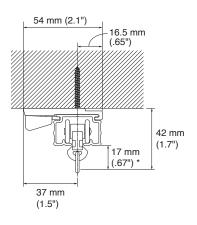
Direct attachment (Swing Roller with Ring used)



Direct attachment (Swing Roller with Hook used)



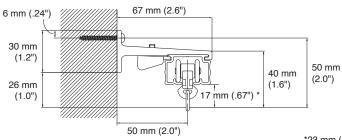
Ceiling Single Bracket Bracket width = 46 mm (1.8") (Roller used)



*23 mm (.91") if an OM roller is used.

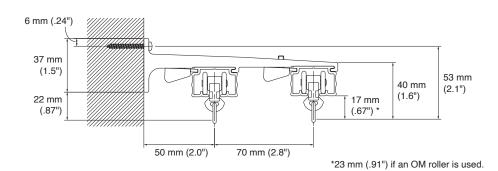
Wall Attachment

Single Bracket A Bracket width = 20 mm (.79") (Roller used)



*23 mm (.91") if an OM roller is used.

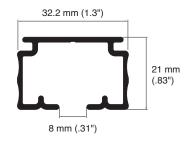
Double Bracket Bracket width = 24 mm (.94") (Roller used)



Supertrac Rails



Size	Product Code		
Size	Silver	White	
3.00 m (118")	00240023	00240093	
4.00 m (157")	00240026	00240094	
Curved Rail (500 mmR/20"R) 1.00 m x 1.00 m (39" x 39") (Ordered separately) *1	00240058	00240095	



 *1 Curved 1.00 m x 1.00 m (39" x 39") rails (ordered separately) are 500 mmR (20"R).

Note: Possible radius sizes—450 mmR (18"R), 800 mmR (31"R) or more

Supertrac Parts

	Product Name	Product Code	
Rollers	Roller Allowable load: 3 kg/6.6 lb 18 mm	m (.71")	00240011
	OM Roller Allowable load: 3 kg/6.6 lb 18 mm	m (.71")	00240010
	Swing Roller with Ring Allowable load: 3 kg/6.6 lb		00240059
	Swing Roller with Hook Allowable load: 3 kg/6.6 lb		00240056
	50	153 mm (6.0")	00240006
	Pilot Roller (wire)	im (3.5")	00240060
	Single Bracket A	Silver	00240018
		White	00240068
	Double Bracket	Silver	00240014
		White	00240069
Brackets	Ceiling Single Bracket A	Silver	00240016
Br		White	00240070
	Overhead	Silver	00240007
	Hanger	White	00240071
	Wall Bracket	Silver	00240013
		White	00240072
End Caps	End Cap	Silver	00240019
		White	00240073
	End Stop	Silver	00240020

	Product Name	Product Code	
	Pulley Set	Silver	00240005
		White	00240075
	Master Roller for Cord (Right & Left)		00240042
	Long Master Roller Two Rollers are necessary for Two-way Draw. 100 mm (3.9") 270 mm (00240045	
Cord Draw Parts	Overlap Installation Kit Overlap Pulley (1 pair), Pil Roller (2 pcs), End Stop (4 Overlap Bracket (1 pc), Co (10 pcs)	1 pcs),	00240034
O	Cord Draw Parts Kit for Curved Rail 83 mm (3.3") 170 mm (6.7") Curved Pulley (1 pair), Cu Master Roller (1 pair), Ten Pulley 240 (1 pc)	D 240-340 mm (9.4"-13")	00240043
	Cord Draw Parts Kit for Skylight 200 r 224 mm (7.9" (7.9" (8.8") Skylight A & B Pulley (1 pa Skylight Master Roller A & (1 pair), Tension Pulley 24 (1 pc), Pipe Hook (2 pcs)	(9.4"-13")	00240044

	Product N	Product Code		
Cord Draw Parts	Skylight Pipe Roller			00240037
	Skylight Pipe C	Olip ©		00240046
	Tension Pulley 240	240 mm-340 mm (9.4"-13")	White	00500005
	Tension Pulley 450	\$\frac{450 mm-650 mm}{(18"-26")}	Silver	00500007
	Tension Pulley 650	650 mm-980 mm (26"-39")	Silver	00500008
	Traverse Cord 3.5 mm DIA.		White	00580010
	Support Pulley	A		00500009
	Support Pulley	В		00500010
	Support Pulley	C		00500011

	Product Name				Product Code
	Cover Splice		(Silver	00240054
			١	White	00240067
	OT Splice			Silver	00240003
			١	White	00240066
	Splice (for Aluminum rail)			00240004	
Other Parts	IV Roller For a curve rail, use it together with a rail of 300 mmR (12"R) or longer.		3	00240001	
Othe	Adjustable Hanger Rod A	A170 (130–170 mm /5.1"–6.7")		Silver	00290034
			IIII	White	00290038
	()	A250 (170–250 m	m	Silver	00290036
		/6.7"–9.8")		White	00290039
		A400 (245–400 mm /9.6"–16")	ım	Silver	00290017
				White	00290040
		A700 (395–700 mm /16"–28")	nm	Silver	00290016
				White	00290041
		A1100 (595–1,100 mm /23"–43") A1600 (845–1,600 mm /33"–63")	nm	Silver	00290015
				White	00290042
			nm	Silver	00290014
				White	00290043

^{*} A Cover Splice can not be used with a Long Master Roller or Master Roller M (wire) Right/Left.