TOSO

Partrac II



- •Ideal for use as hospital cubicle rails.
- A wide variety of components offers an optimal solution to installation challenges.
- •Wheel-type rollers assure smooth operation.

Partrac II's Unique Features and Applications

Application versatility with the Fixed Hanger Rod and Adjustable Hanger Rod A.

Two types of hangers are available. The Fixed Hanger Rod provides a neat appearance while the Adjustable Hanger Rod A offers extra convenience when hanging directly above the rail is not possible.

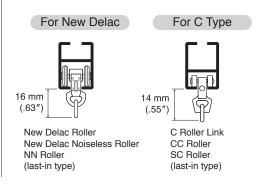
- *The Fixed Hanger Rod includes a base, cover and hanger rod.
- *Available in two colors: white or natural.

Fixed Hanger Rod A Adjustable Hanger Rod A

New Delac and C Type rollers can be used.

Being able to use different types of rollers enables more efficient use of stock.

New Delac IV Rollers can not be used.



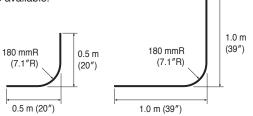
Standard curve rails and customized rails are available.

Because of short delivery time, standard curved rails are recommended when installation is urgent.

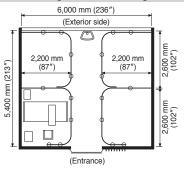
Delivery of customized curved rails takes a little longer but they offer advantages in terms of strength and price.

Standard curved rails

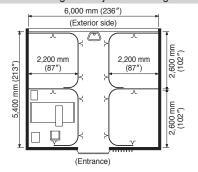
0.5 m \times 0.5 m (20″ \times 20″) and 1.0 m \times 1.0 m (39″ \times 39″) rails are available.



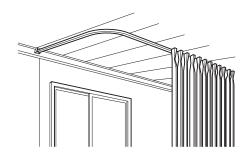
Partition image for Fixed Hanger Rod



Partition image for Adjustable Hanger Rod A



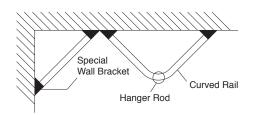
- Customized curved rails
- A single rail can be up to 5.0 m (197") long.
- *The bending method used differs depending on whether New Delac or C Type Rollers are used. Be sure to specify which rollers are to be used when you order.





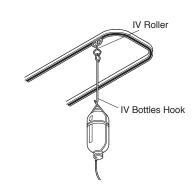
Special Wall Brackets provide flexible angles to a Partrac II installation.

No hassle to install a straight rail in a corner end or to make a triangle corner using a curved rail and a hanger.



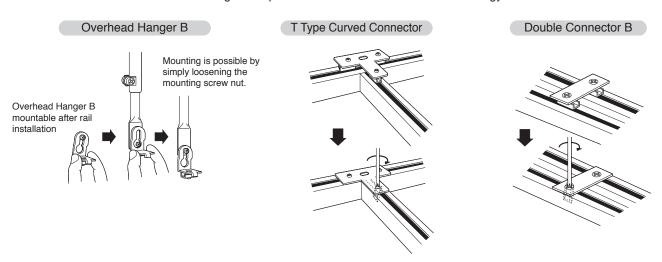
Parts for IV are available.

Use New Delac and Supertrac Rails.



A variety of last-in parts

The Overhead Hanger B, Curved Connector B, T Type Curved Connector and Double Connector B can be mounted after a rail has been installed. Overhead Hanger B in particular saves installation time and energy.

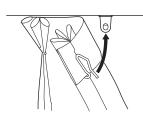


Partitioning is flexible, by using the Last-in Intermediate Stop

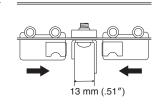
Last-in Intermediate Stop is usable both fix and open/close the curtain.



Last-in Intermediate Stop

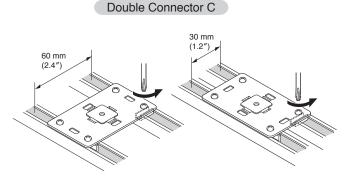


Curtain hook is fixed by turning the hole toward the front.



When the hole is turned sideways, MG Carrier can be attracted.

Reduce the curtain interference, by using the Double Connector C



Rails can be fixed at interval of 60 mm (2.4") or 30 mm (1.2"). Reduce interference between the curtains, open/close curtains smoothly.

Materials and Finishes

Parts		Material	Finish
Rail	Silver	A1	Alumite
naii	White	Aluminum alloy extrusion material	White
	Black	CXII USIOII III atciiai	Black
Roller	Plate	Hard polyethylene	
(C Type and New Delac	Wheel	Acetal resin	
are common)	Oval ring	Stainless steel	

Parts	Material	Finish		
End Stop	Body	Steel	Alumite	
Elia Stop	Oval ring	Stainless steel	Alumite	
Bracket	Bracket Body			
Adjustable Hanger Rod A	Pipe	Steel		
Fixed Hanger Rod	ripe	Aluminum		

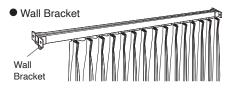
Bracket Installation Interval and Allowable Curtain Load

With fixed intervals of 1.5 m (59") 4 kg (8.8 lb)

* When using in hospitals and other medical institutions, make sure that the rail is not made to bear the weight of a patient holding onto the curtain. If the load goes over that allowable, the curtain rail may come off from the brackets.

Partrac II Installation Method

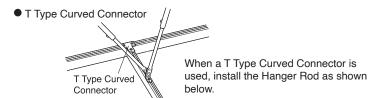
Straight Partition



When both ends of the rail can be secured to the wall, use Wall Brackets for installation. If the rail is longer than 1.5 m (59"), use Hanger Rods at intervals of 1.5 m (59") or less.

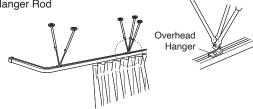


If one end of the rail can not be secured to the wall, hang Adjustable Hanger Rods in a V type suspension to prevent swinging. If the rail is longer than 1.5 m (59"), also install Hanger Rods at intervals of 1.5 m (59") or less. (For Fixed hanger Rods 350 and 500, hang at intervals of 1.0 m/39" or less.)

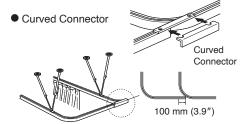


Curved Partition

Hanger Rod

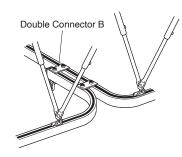


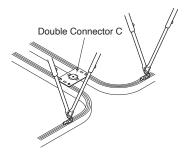
For partitions using a curved rail, be sure to use Hanger Rods in a V type suspension in corners. If the rail is longer than 1.5 m (59"), also install Hanger Rods at intervals of 1.5 m (59") or less. If one end of the rail is not secured to the wall, use Hanger Rods in a tripod type suspension to prevent back/forth, right/left swinging.



For a single-curve installation, clamp the rails at a joint using a Curved Connector B, and suspend the rails with Hanger Rods. (Place the rails to overlap by 100 mm/3.9".)

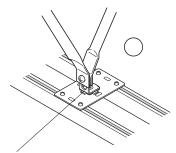
Double Connector





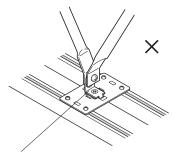
When using a double-curve installation, clamp the rails with two Double Connectors and suspend the rails with Hanger Rods as shown in the figure. Choose either Double Connector B or Double Connector C, depending on the spacing of the rails.

Correct Installing Method



Overhead Hanger is attached parallel to rails

Incorrect Installing Method



Overhead Hanger is attached vertically to rails

Hanger Rod can be attached by combining Overhead Hanger with the center hole of Double Connector C.

Fix the Hanger Rod by Correct Installing Method on the left figure to prevent shaking for front, rear, left, and right.

Hanger Rod should be installed within 1.5 m (59") interval.

Either Overhead Hanger A or Overhead Hanger B (for last-in) is available.

Installation Dimensions

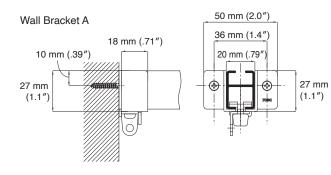
Ceiling Single Bracket

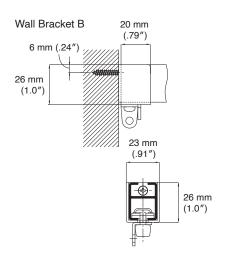
15 mm (.59")

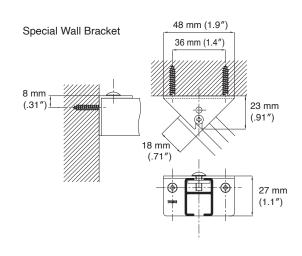
44 mm
(1.7")

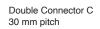
16 mm (.63")

Single Bracket 16 mm (.63") 7 mm (.28") 44 mm (1.7") 54 mm (2.1") 35 mm (1.4") 16 mm (.63")



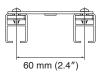




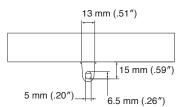




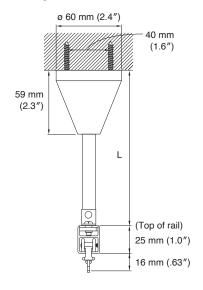
Double Connector C 60 mm pitch



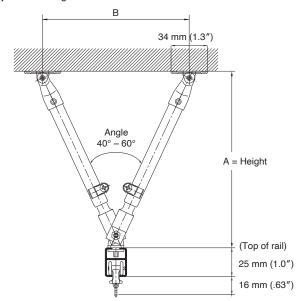
Last-in Intermediate Stop (Stop width = 13 mm/.51")



Fixed Hanger Rod



Adjustable Hanger Rod A



Partrac II + Overhead Hanger B

A P	Adjustable Range	Angle 60°		Angle 40°	
Adjustable Hanger Size	Minimum	A Dimension	B Dimension	A Dimension	B Dimension
rianger Size	Maximum	A Dimension B Dimension		A Dimension	D DIMONSION
A170	130 mm (5.1")	129 mm (5.1")	118 mm (4.6")	137 mm (5.4")	81 mm (3.2")
A170	170 mm (6.7")	163 mm (6.4")	158 mm (6.2")	175 mm (6.9")	108 mm (4.3")
A250	170 mm (6.7")	163 mm (6.4")	158 mm (6.2")	175 mm (6.9")	108 mm (4.3")
A250	250 mm (9.8")	233 mm (9.2")	238 mm (9.4")	250 mm (9.8")	163 mm (6.4")
A400	245 mm (9.6")	228 mm (9.0")	233 mm (9.2")	245 mm (9.6")	159 mm (6.3")
A400	400 mm (16")	363 mm (14")	388 mm (15")	391 mm (15")	265 mm (10")
A700	395 mm (16")	358 mm (14")	383 mm (15")	386 mm (15")	262 mm (10")
	700 mm (28")	622 mm (24")	688 mm (27")	673 mm (27")	471 mm (19")
A1100	595 mm (23")	531 mm (21")	583 mm (23")	574 mm (23")	399 mm (16")
ATTOO	1,100 mm (43")	969 mm (38")	1,088 mm (43")	1,049 mm (41")	744 mm (29")
A1600	845 mm (33")	748 mm (29")	833 mm (33")	809 mm (32")	570 mm (22")
A1000	1,600 mm (63")	1,402 mm (55")	1,588 mm (63")	1,519 mm (60")	1,086 mm (43")

Partrac II Rails

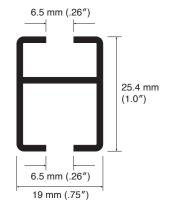








Size		Product Code			
OIZ6			Black		
1.82 m (72")			30018798		
2.00 m (79")			30018799		
2.50 m (98")			30018800		
2.73 m (107")			30018801		
3.00 m (118")			30018802		
4.00 m (157")		00230072	30018803		
0.5 m × 0.5 m (20" × 20")	30010594	30010596	30018804		
1.0 m × 1.0 m (39" × 39")	30010595	30010597	30018805		
	0.5 m × 0.5 m (20" × 20")	Silver 00230027 00230026 00230025 00230024 00230023 00230022 00230022 0.5 m × 0.5 m (20" × 20") 30010594	Silver White 00230027 00230067 00230026 00230068 00230025 00230069 00230024 00230070 00230023 00230071 00230022 00230072 0.5 m x 0.5 m (20" x 20") 30010594 30010596		





Partrac II Parts

	Product Name		Product Code
	New Delac Roller (8 pieces per strip)	Natural	00210027
	New Delac Noiseless Roller (8 pieces per strip)	Natural	00210188
	New Delac One-way MG Carrier	Natural	00210053
	New Delac Noiseless One-way MG Carrier	Natural	00210190
ərs	New Delac NN Roller (for last-in)		00210008
Rollers	C Roller Link (8 pieces per strip)		00010224
	CC Roller Link (8 pieces per strip)		00010225
	One-way MG Carrier	Natural	00010297
	SC Last-in Roller		00010182
	SC Last-in MG Carrier		00010250
	SC Last-in One-way MG Carrier		00010295
əts	Overhead Hanger A		00230006
Brackets	Overhead	Silver	00230003
B	Hanger B (for last-in)	White	00230075
		Black	30018793

	Product Name	Product Code	
	Wall Bracket A 50 mm (2.0")	Silver	00230012
	27 mm (1.1")	White	00230076
	Wall Bracket B	Silver	00230010
	26 mm (1.0")	White	00230077
		Black	30018794
	Special Wall Bracket 48 mm (1.9")	Silver	00230011
	27 mm (1.1")	White	00230078
	Double Connector B 34 mm (1.3") 15 mr	00230004	
	Double Connector C	Silver	30011419
ets		White	30011420
Brackets	T Type Curved Connect 50 mm (7.7) 44 mm (1.7")	00230002	
•	Curved Connector B 15 mm (.59") 140 mm (5.5")	Silver	00230005
		White	00230079
		Black	30018792
	20 mm (.79") 16 mm (.63") 44 mm (1.7")	Silver	00230015
		White	00230080
		Black	30018785
	Ceiling Single Bracket A	Silver	00230014
		White	00230081
	34 mm	Black	30018784

	Produ	Product Code		
	End Stop		Silver	00230016
			White	00230082
End Stop		Black	30018790	
End	Last-in Intermediate Stop	59")	30009047	
	Splice 140 mm (5.5")		Silver	00230009
		Black	30018787	
	Adjustable	A170	Silver	00290034
	Hanger Rod A	(130–170 mm /5.1–6.7")	White	00290038
			Black	30018783
		A250	Silver	00290036
		(170–250 mm /6.7–9.8")	White	00290039
	ä		Black	30018782
		A400	Silver	00290017
		(245–400 mm /9.6–16")	White	00290040
			Black	30018781
		A700	Silver	00290016
		(395–700 mm /16–28")	White	00290041
			Black	30018797
ırts		A1100 (595–1,100 mm /23–43")	Silver	00290015
Other Parts			White	00290042
₹			Black	30018789
		A1600 (845–1,600 mm /33–63")	Silver	00290014
			White	00290043
			Black	30018786
	Fixed Hanger Rod	150 (150 mm/5.9")	Silver	00230083
			White	00230084
			Black	30018796
		250 (250 mm/9.8")	Silver	00230085
			White	00230086
			Black	30018795
	•	350	Silver	00230087
		(350 mm/14")	White	00230088
			Black	30018791
		500 (500 mm/20")	Silver	00230089
			White	00230090
			Black	30018788