TOSO

New Delac with Wave Style Components



- The Wave Style brings out the feeling of naturally fabric.
- Wheel type Rollers achieve super smooth operation.
- Exceptional durability satisfying the strict demands of a 10,000 open/close test.

Wave Style Components' Unique Features



- The Wave Style creates a feeling of naturally flowing fabric.
- The curtains are draped in gentle waves about 1.5 times the width of window, resulting in a continuity of pattern and texture.
- There is a natural wave in the curtains at intervals of 80 mm (3.2").
- With its tape and accessories, it creates natural, elegant symmetrical waves.

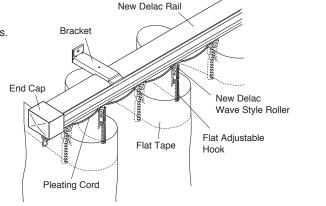
*Pleating cord keeps waves evenly shaped, making the curtain rich and stylish.

Wave Style Structure

- Even number of hooks used in all cases.
- Rollers spaced at 80 mm (3.2") intervals to produce waves.
- Both left and right sides of curtains always end in troughs.

*To make appealing wave style curtains, use Flat Tape and Pleating Cord.

*Fabrics with soft weft threads and stiff warp threads such as plain weaves are advisable (Blackout fabrics are not recommended).

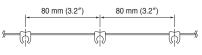


Materials and Finishes

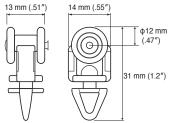
Rail Section		Parts		Material	Finish	I	Parts		Material	Finish
22.5 mm (.89″)	15.8 mm (.62″)	Rail	Silver	Aluminum alloy extrusion material	Alumite	-	Roller Pleating Cord	Natural	High density polyethylene	
			Umber		Alumite umber					
			Black		Alumite black	-		White	Cord: Chemical fiber Bush: Polyacetal	
			White		Alumite white					
			Warm white		Alumite warm white					
7 mm (.28″)										

Wave Style Components

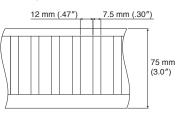
Pleating Cord



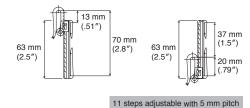
New Delac Wave Style Roller







Flat Adjustable Hook 75 mm

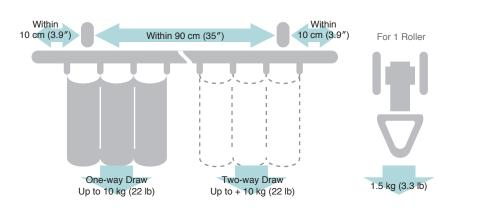


Thickness: 0.5 mm (.02")



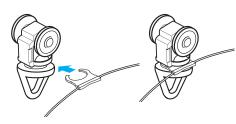
Rotate left and right

Bracket Installation Interval and Allowable Curtain Load



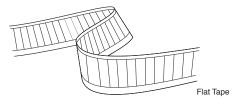
Wave Style Roller and Pleating Cord Installation

Insert the Pleating Cord into the New Delac Wave Style Roller.

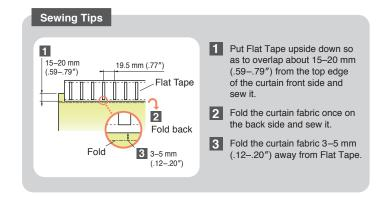


Wave Style Curtain

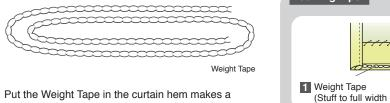
How to Sew Curtain with Flat Tape



The Flat Tape for finishing the curtain wave appropriately.

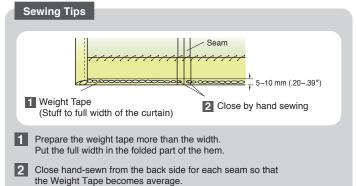


How to Sew Curtain with Weight Tape



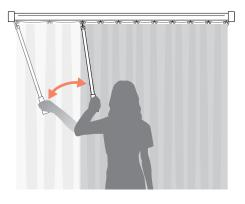
appropriate curtain wave.

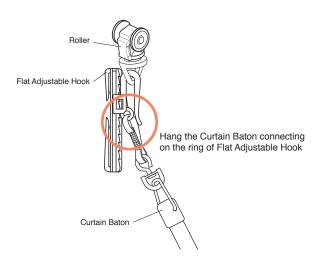
The Weight Tape is flexible, so it will be finished in a natural wave.



Curtain Baton (Option)

Using the Curtain Baton, the curtain opens /closes smoothly. The Curtain Baton has the following effects, keep the shape of the curtain and prevent dirt.

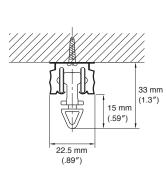




Installation Dimensions

Ceiling Attachment

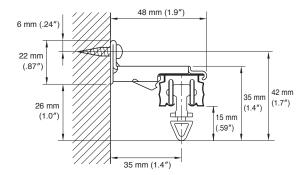
Direct attachment



Ceiling Single Bracket Bracket width = 18 mm (.71") 57 mm (2.2") 45 mm (1.8") 15 mm (1.4") 35 mm (1.4")

Wall Attachment

Single Bracket Bracket width = 19 mm (.75")



New Delac with Wave Style Components—Parts

Product Name	Product Code	Product Name		Product Code
New Delac Wave Style Roller Set (100 m) Roller (1,250 pcs) Roller	00210355	Weight Tape Stainless 14 (100 m)		30004957
Flat Tape 75 mm (50 m)	00400115	Curtain Baton A White	450 mm (18″) 700 mm (28″)	30010767 30010768
Flat Adjustable Hook 75 mm (300 pcs)	00340246	Length 80 mm (3.2")	900 mm (35") 1,200 mm (47")	30010769 30010770
		tt → ↓ + ↓ ↓17 mm (.67″)	1,500 mm (59″)	30010771